

Standard Operating Procedure



Food License User SOP

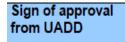
DOCUMENT

Project Name	Ve rsi on	Document Name	Date	Sign of approval from UADD
e-Nagarpalika	1.0	Food License User SOP	05.07.20 20	





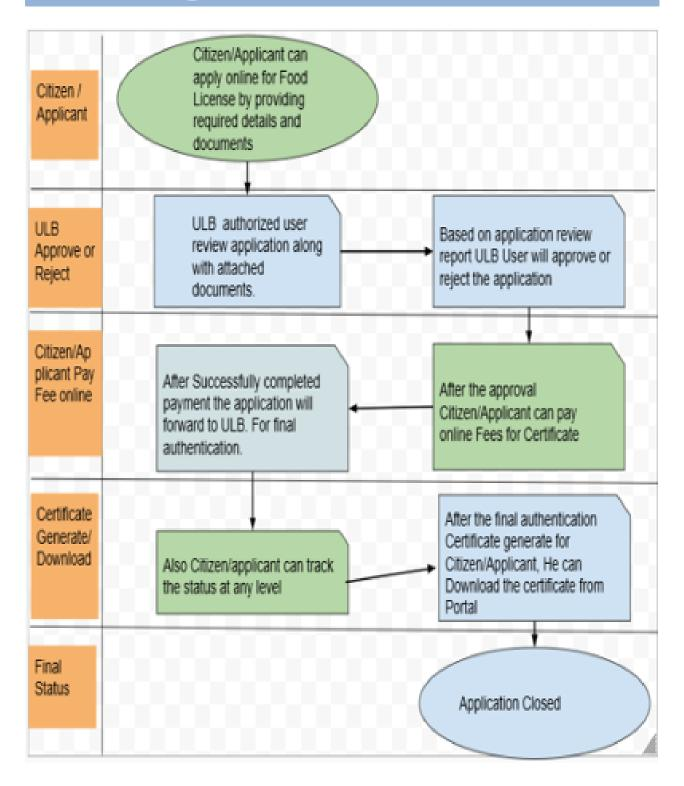






Flow Chart:-

Food License Registration Process







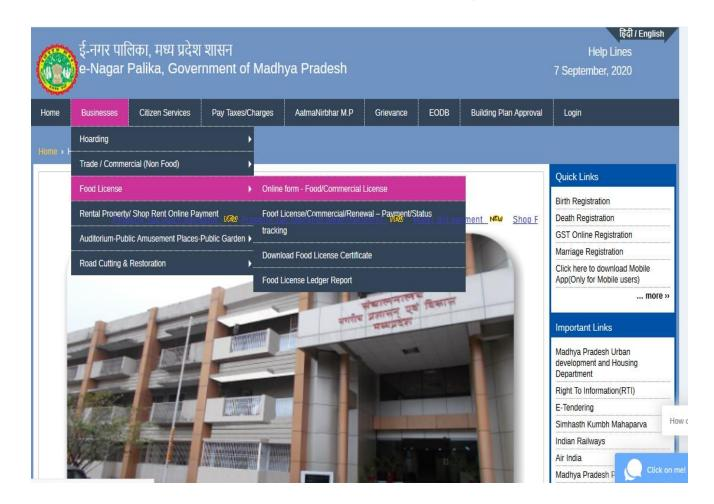


Sign of approval from UADD



For Proceed the service kindly follow the below points:-

First Citizen/Applicant will go to the portal and select the Business -> Food License -> Online Form – Food/Commercial License as given below



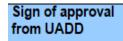
after selecting the service portal page will asks to select a ULB to proceed further

New Animal Meat/fo	od/drink License(sec 255/256	i) registration
lease Select ULB		
* Select ULB from Dropdown	~	











After selecting ULB portal open a form, applicant will fill the form and attaché required documents.

* Select ULB from Dropdown Gwalior Nagar	Nigam/ग्वालियर नगर f	नेगम 🗸					
] General Details/सामान्य विवरण							
Legacy Number/लिगेसी नंबर				* Da	ite Of Application/3	भावेदन की तारीख	21.08.2020
* Trade Type/व्यापार प्रकार(food/drink)		MEAT SELL UNDER SI			ity/शहर		GWALIOR NAGAR NIGAM
* Ward/वार्ड		,MEAT SELL UNDER S K SELLING/MANUFACT		1924 Z	one		000
* Applicant first name/आवेदक प्रथम नाम				* A	pplicant Last Name	/आवेदक अंतिम नाम	
* Father/Husband First Name/पिता/पति का नाम						t Name/पिता/पति आखिरी नाम	
* Mobile No. /मोवाइल नंबर				E	mail/ईमेल		
Property ld / संपत्ति आईडी							
) Firm Name & Address/फर्म का	नाम और पता						
* Messrs/Firm Name/मेसर्स / फर्म का नाम				* Type of	f Firm/फर्म का प्रक	ार	~
* House /Plot/Building No/हाउस /प्लॉट/ विवि	त्डेंग नंबर			* Street/	सडक		
* Pincode/पिन कोड				* State/		Madhya Pradesh	
*Country/देश	India			Inint Pro	rtner Name (If An		
Proprietor / Owner photograph/मासिक / रू Firm /Office photograph/फर्म / ऑफिस तस्व	गिर				Choose file	No file chosen No file chosen	
Owned premises- Property tax receipt, P	roperty registrati	on details/स्वामित्व व	ाले परिसर - संपत्ति क	र रसीद, संपत्ति पंजीकरण	Choose file	No file chosen	
* Self attested Rent agreement (If Rented	property) and P	operty tax receipt (I	If self own property)	Choose file	No file chosen	
* Government ID proof (Voter ID/PAN Car	d/Driving license	Aadhar Card/Rent A	Agreement / Partne	rship)	Choose file	No file chosen	
* Self Certificate/ Affidavit / स्व प्रमाणपत्र /					Choose file	No file chosen	
Sen Contineator Antianter (V Anti-144)	(I+OIGC				CHOOSE INC		
Please Enter Trade Item Type's	5						
Remove							
	से आइटम कोड चुनें	Description/विवरण	Rate/मूल्पांकन करें	*Quantity/मাঙ্গা			
*Select Item Code from Below सूची के नीचे र		MEAT SHOP	1000				
*Select Item Code from Below सूची के नीचे र MEAT SHOP / Z1							
	~						

After click on submit button portal will generate application/referrence number for tack the application status, aplicant can track the status of aplication at any level.



Pushing the limits of possibility

ABM KNOWLEDGEWARE LTD




ULB authorized user review application along with attached documents. Based on application review report ULB User will approve or reject the application, After the approval Citizen/Applicant can pay online Fees for Certificate as shown below

For Track/Pay against the application, Select Business -> Food License -> Food license / Commercial/Renewal - status tracking

6		लेका, मध्य प्रदेश Palika, Govei		Madhy	/a Pradesh				हिंदी / English Help Lines 7 September, 2020
Home	Businesses	Citizen Services	Pay Taxes/Ch	iarges	AatmaNirbhar M.P	Grievance	EODB	Building Plan Approval	Login
	Hoarding		•			<i>.</i>			
Home > H	and the second se	ercial (Non Food)	,						
	Food License		,	Online f	orm - Food/Commercial	License			Quick Links
									Birth Registration
w/Trans	Rental Property	// Shop Rent Online Pa	vment		cense/Commercial/Rene	ewal – Payment/S	tatus		Death Registration
	Auditorium-Put	olic Amusement Places-	Public Garden 🕨	tracking					GST Online Registration
		D-d-t-		Downlo	ad Food License Certific	ate			Marriage Registration
	Road Cutting &	Restoration		Food Li	cense Ledger Report			12 a	Click here to download Mobile App(Only for Mobile users)
				and in	and the d	100		Sec. 1	more »
	-	al and		1	2	- Are			Important Links
									Madhya Pradesh Urban development and Housing Department
	Card C	and the second	Ser.		ALLE LE	10 1 1 1	1.1.1	·	Right To Information(RTI)
				£-74	194 · · · · ·		61 105	The Designation	E-Tendering
	With same		14	340	Standarder 1	ALLES -	100	1 Same	Simhasth Kumbh Mahaparva H
				1	ALC STREET	100	and the second		Indian Railways
	Mar Plant	A STREET	and the second	a de ser		-	anno		Air India
	State State	A De Carton	and the second second	No. of Concession, Name	and and	and the second second	Constant of the	THE REAL PROPERTY.	Madhya Pradesh F

Select ULB and type License number, then click on search.





After providing required details to portal, the new page will open, here applicant can see the payment details and can make payment as well by click on go for payment

License O	nline Pa	yment	
Enter below De	etalls for I	License MP e-NagarPalika	
* Select yo	ur City/ULB:	INDORE NAGAR NIGAM/इंदोर नगर निगम	~
Registration No. / L	icense No.:		
OR Old L	icense No.:		
🛗 Search			
Trader Details			
Print Ledger			
Registration No.:			
Trader Name:	MURTAZA KI	HAMBATI	
Firm Name:	ROYAL TRAD	DING	
Mobile:	£		
		DA PANI KI TANKI KE PASS	
Street/Locality:			
	INDORE NA		
	Head Office	Indore	
Zone:	003		
Fees Detail			
	rear: 0.00		
Current Year Dema Service Cha		0	
	alty: 0.00		
Application Form Fe			
	otal: 1,005.00		
👌 👌 Go for Paymer			

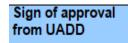
Afterwards click on 'Go for Payment' the portal redirect the applicant to payment page where applicant can make payment with any desired method.

	arpalika MP		
Merchant Id :		ULB Code :	0152
Transaction No :		Currency :	INR
Amount :	1005.00		
	(SAV	URN /E FOR FUTURE REFERENCE)	
			services of Easypay provided by Axis Bank for ed to have read and accepted these Terms and
Payment Options			
INTERNET BANKING CRE	DITCARD/DEBITCARD UPI FI	REECHARGE NEFT / RTGS	
	🗶 Pay at Axis Bank - Corpora	te 💦 Pay at Axis Bank - Ret	ail mtother Banks





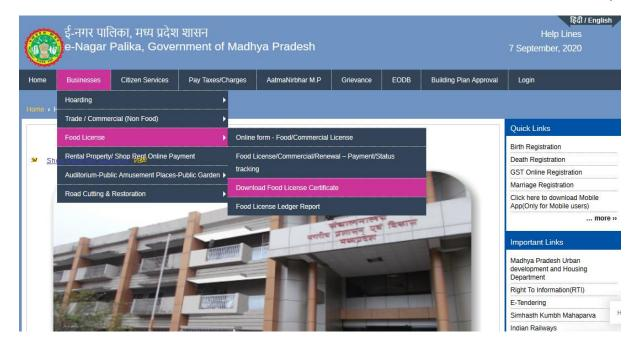




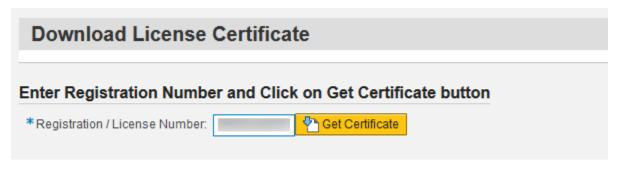


Once Payment completed the applicant can download the certificate from the portal as shown below.

Applicant Select Business ->Food License - > Download Food License certificate 4



Then type license no. and click on 'Get Certificate'



Certificate will download.

Thank You







